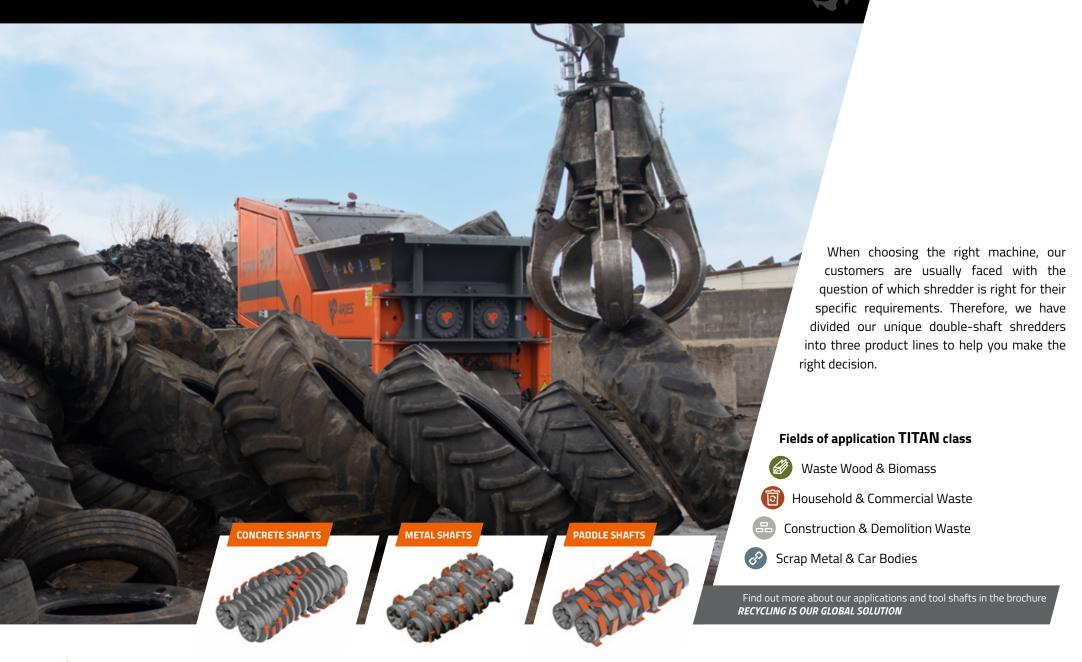


OUR SHREDDERS OF THE ARJES HEAVY-DUTY CLASS





PRODUCT LINE **TITAN**

The TITAN class is all about the heaviest chunks and the most demanding applications. Where many throw in the towel, we take on the challenge and seek to satisfy with a competitively superior range of applications. Especially companies that have to process a huge amount of waste products on a daily basis find themselves at home within this price range. Our mobile shredders are available in two versions and include, as standard series, a track system. The TITAN shredders are equipped with a revolutionary quick change shaft system, an innovative SCU control as well as specifically designed shafts that meet the most challenging requirements.

Alternatively, the ARJES heavy-duty class also offers the possibility of using a stationary electric or diesel version, in which the twin-shaft shredders convinces with maximum efficiency. The system is divided into a drive and control unit and can be integrated into existing recycling plants or used as a stand-alone machine.

Numerous applications for our machines can be found in the construction and demolition industry, in the shredding of mixed scrap, car bodies, car, truck, AG & EM tyres, in the processing of domestic and commercial waste, as well as, in composting and wood processing plants.



TITAN 900 The highlights of the mobile heavy-duty class in detail



REVERSING FAN

Included! Self cleaning CLEANFIX fan for ideal air circulation and dirt reduction in the engine compartment



SHREDDING UNIT

Large-volume hopper and double shaft system with quick-change cassette





SCU-CONTROL SYSTEM

Including **remote control** and predefined shredding programs that adjust rotation and speed of shafts

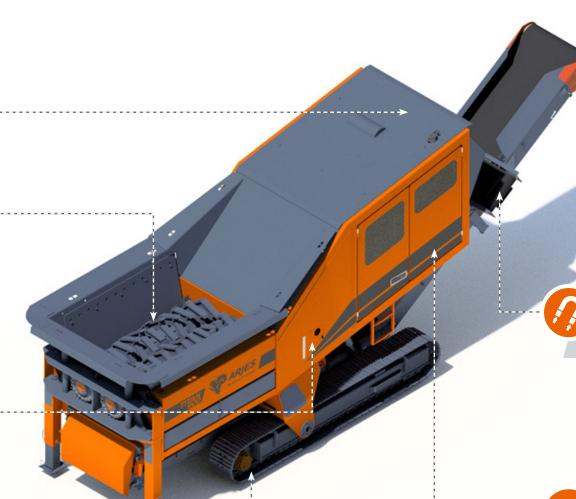


TRACK SYSTEM

Included!

Guaranteed high mobility on uneven surfaces







Included!

Height-adjustable permanent magnet for effective Fe-separation



DRIVE

Powerful **VOLVO PENTA** diesel engine for the maximum efficency during the shredding proccess

DIMENSIONS	
Version	Track system
Length (mm)	11.000 / 11.000 (Transport)
Width (mm)	3.000 / 3.000 (Transport)
Height (mm)	4.200 / 3.700 (Transport)
Total weight (kg)	35.000

DRIVE	EU	US	ROW*
Engine (Volvo Penta)	TAD 1385 VE	TAD 1672 VE	TAD 1650 VE-B
Emission standard	EU Stage V	EPA Tier 4f	Stage IIIA
Power (kW/HP)	405/550	515/700	405/550
Fuel capacity (I)	800		
Gearbox	Bonfiglioli		

DISCHARGE BELT	
Discharge height (mm)	max. 4.000
Width (mm)	1.200
Included	Height adjustable over-belt magnet

SHREDDING UNIT	
Hopper volume (m³)	5
Shaft length (mm)	2.500
Shaft diameter (mm)	860
Weight (kg / cassette)	6.700
Rotation speed (rpm)	15 – 45





Easy maneuvering and transportability

The standardised track system provides optimal mobility at the operational site and makes transportation on a low-bed truck even more affordable and efficient.



Quick change system for shafts

Easy installation and quick removal of shafts, for easier maintenance, refurbishment and changing of shaft type, which increases productivity.



Hydraulic adjustable side combs

The side combs can be opened or closed to regulate the final grain size. This allows the throughput to be defined depending on the material and the customer's requirements.

TITAN 900 e-pu/d-pu The highlights of the stationary heavy-duty class in detail

SHREDDING UNIT Large-volume hopper and double shaft system with quick-change cassette to customer requirements **MAGNET** Optional! Height-adjustable permanent magnet for effective Fe-separation




DISCHARGE BELT

Conveyor belt for efficient

material discharge according

Optional!

Operation via **remote control** and optional integration into complete systems possible according to customer requirements



DRIVE (e-pu/d-pu)

Two powerful **electric engines** or one diesel engine for off-grid operations

STATIONARY

Use as stand-alone machine or optional integration into recycling plants according to customer requirements



DIMENSIONS		
Version	Stationary	
Shredding Unit		
Length (mm)	4.700	
Width (mm)	3.000	
Height (mm)	3.100	
Control Unit		
Length (mm)	3.500	
Width (mm)	2.300	
Height (mm)	2.300	
Total weight (kg)	approx. 22.000	
DRIVE		
Engine	Electric	Diesel (13 Stage V)
Power (kW)	2 x 160	405
Gearbox	Bonfiglioli	
SHREDDING UNIT		
Hopper volume (m³)	5	
Shaft length (mm)	2.500	
Shaft diameter (mm)	860	
Weight (kg / cassette)	6.700	





Separate drive and control unit

Due to separate placement of the shredding and control unit (max 8 meters in between) there is significant less vibration to the control system. Additionally, dust and dirt are reduced



Quick change system for shafts

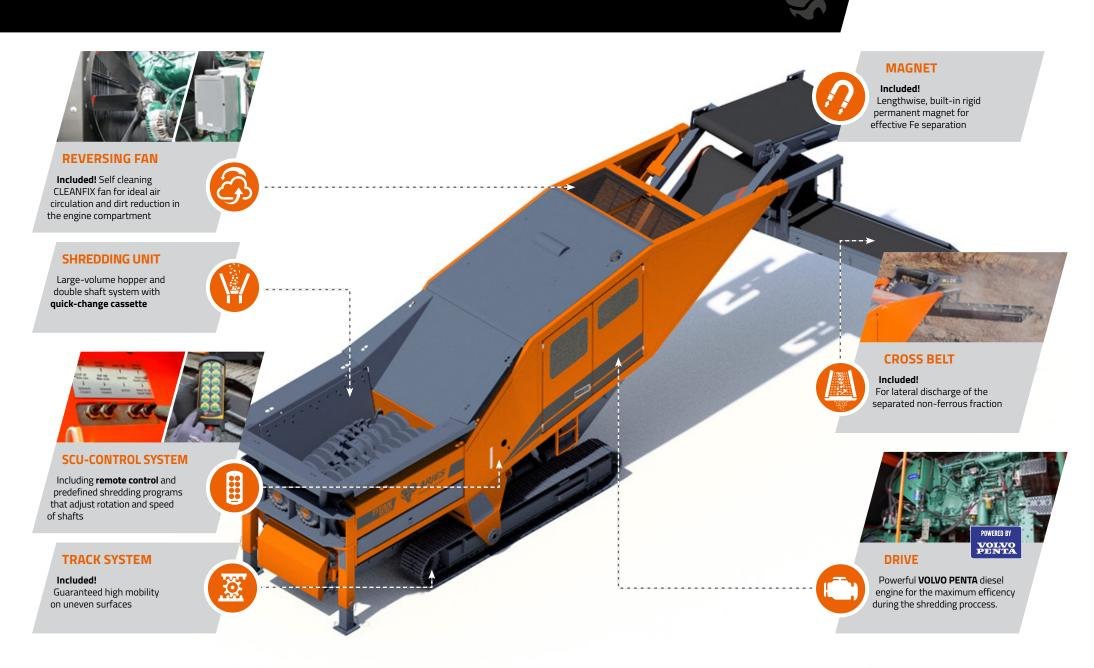
Easy installation and quick removal of shafts, for easier maintenance, refurbishment and changing of shaft type, which increases more productivity.



Hydraulic adjustable side combs

The side combs can be opened or closed to regulate the final grain size. This allows the throughput to be defined depending on the material and the customer's requirements.

TITAN 950 The highlights of the mobile heavy-duty class in detail



DIMENSIONS	
Version	Track system
Length (mm)	13.000 / 13.000 (Transport)
Width (mm)	5.700/3.000 (Transport)
Height (mm)	4.500 / 3.700 (Transport)
Total weight (kg)	37.000

DRIVE	EU	US	ROW*
Engine (Volvo Penta)	TAD 1385 VE	TAD 1672 VE	TAD 1650 VE-B
Emission standard	EU Stage V	EPA Tier 4f	Stage IIIA
Power (kW/HP)	405/550	515/700	405/550
Fuel capacity (I)	800		
Gearbox	Bonfiglioli		

DISCHARGE BELT	
Discharge height (mm)	max. 3.600
Width (mm)	1.000 (Ne-Fraction) 1.400 (Fe-Fraction)
Included	Cross belt and lengthwise magnet

SHREDDING UNIT	
Hopper volume (m³)	5
Shaft length (mm)	2.500
Shaft diameter (mm)	860
Weight (kg / cassette)	6.700
Rotation speed (rpm)	15 – 45





Easy maneuvering and transportability

The standardised track system provides optimal mobility at the operational site and makes transportation on a low-bed truck even more affordable and efficient.



Quick change system for shafts

Easy installation and quick removal of shafts, for easier maintenance, refurbishment and changing of shaft type, which increases more productivity.

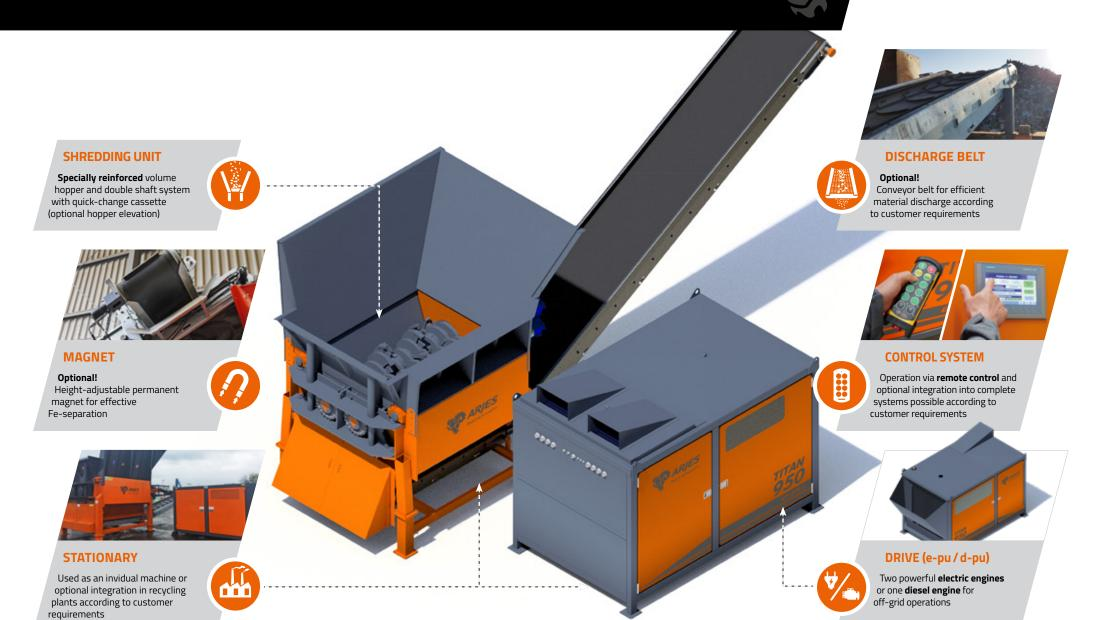


Automatic pressure controlled damping system

If the resistance is too high, the side combs marked in red retract inwards and outwards hydrologically. This prevents damage to the shredding unit and regulates the size of the shredded material.

*Rest of the world (country-specific requirements)

TITAN 950 e-pu/d-pu The highlights of the stationary heavy-duty class in detail



DIMENSIONS		
Version	Stationary	
Shredding Unit		
Length (mm)	4.500	
Width (mm)	3.200	
Height (mm)	4.700	
Control Unit		
Length (mm)	3.500	
Width (mm)	2.300	
Height (mm)	2.300	
Total weight (kg)	approx. 26.000	
DRIVE		
Engine	Electric	Diesel (13 Stage V)
Power (kW)	2 x 250	405
Gearbox	Bonfiglioli	
SHREDDING UNIT		
Hopper volume (m³)	5	
Hopper volume (m³) Shaft length (mm)	5 2.500	
Shaft length (mm)	2.500	





Separate drive and control unit

Due to separate placement of the shredding and control unit (max 8 meters in between) there is significant less vibration to the control system. Additionally, dust and dirt are reduced



Quick change system for shafts

Easy installation and quick removal of shafts, for easier maintenance, refurbishment and changing of shaft type, which increases more productivity.



Hydraulically damped side combs

For particularly large and heavy metal parts, the suspension of the hydraulically side combs is located above the shafts, these are automatically folded out in the event of excessive resistence.



ARJES GmbH

Werksplatz 1 D-36433 Leimbach

4 +49 (3695) 85 855-0

= +49 (3695) 85 855-14

■ info@arjes.de

www.arjes.de



CONVINCING ARGUMENTS FOR OUR HEAVY-DUTY CLASS

- 1 Best price-performance ratio in its class Including standard attachments* (e.g. overbelt magnet)
- 2 Largest range of applications
 Processing of many types of material with the thoughest requirements
 (such as cars, household and industrial waste, AG/EM-tyres, railway sleepers etc.)
- Revolutionary shaft quick-change system

 Shortens maintenance times, refurbishment and changing of the different shaft types for uninterrupted operation
- 4 Maximum mobility in every situation
 Standerized track system* and cost-effective transportation
- Innovative SCU plug-and-play control

 Predefined shredding programs that control rotation and speed of shafts for user-friendly operability

*only available for mobile machines